

EXAMPLE RESOURCE: INFOGRAPHIC FROM DELIRIUM CARE NETWORK (SEE RESOURCE LIST)

DELIRIUM 101

Guide for Healthcare Administrators



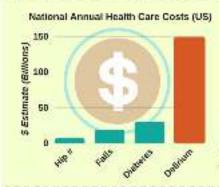
DELIRIUM

- A sudden change in mental status marked by confusion, inattention and altered level of consciousness
- Very common, especially among vulnerable older adults, and rates projected to increase with aging population

CONSEQUENCES

- · More hospital-acquired falls and pressure sores
- · Increased nursing time per patient
- · Higher per day care costs
- · Increased length of hospital stay
- · Decreased functional independence
- · Increased risk of dementia
- . Higher rates of Long Term Care placement
- · Higher risk of death





COSTS

Estimates of healthcare costs put delirium ahead of hip fractures, non-fatal falls, and diabetes!

Figure adopted from: Leske, OL & Inouye, SK J An Guide Soc., 59, 241 (2011)

ACTION PLAN

Evidence-informed strategies to reduce delirium:

- Increase awareness, knowledge and skill among staff to identify and manage delirium
- Support, educate and integrate patients and families in delirium prevention and treatment
- Involve a multidisciplinary team including nurses, physicians, allied health and volunteers
- · Identify and address delirium risk factors for every patient
- . Use a validated tool to screen for delirium on every shift.
- · Adopt a standardized protocol for prevention and management

www.DeliriumCareNetwork.com



INTRODUCTION

Almost half of all residents in aged residential care will experience delirium at some time in their care. This brief resource is designed to assist aged residential care teams to reflect on their approach and capabilities for delirium. It can help engage and encourage your team to think about what you are doing about delirium and how you can make improvements, including how to:

- Identify and celebrate what is working well,
- Identify key areas and issues to take action,
- Focus quality improvement, and
- Put delirium on the agenda, where it belongs!

In this document you will find:

- A reflection checklist to fill in.
 - You tick the 'traffic light' for each item as a strength (green), something that is in progress (orange) or something that needs work (red).
- An action plan form to record your team's priorities for change.

You will also find supporting material about:

- · Moving forward,
- General guidelines and implementation tips, and
- Links to further resources.

We encourage you to embrace the opportunity to mark World Delirium Day in the week of 11-15 March by reflecting on how your team "thinks delirium". It may be worth considering that the aged residential care audit process allows for recognition of Continuous Improvements (CI). To get a CI endorsement, the facility needs to identify a problem and have some data to quantify it, put in a quality initiative, then measure again to see that the quality initiative has made a difference.

The UK's National Institute for Health and Clinical Excellence has identified three areas key to address for the successful implementation of best practice for delirium:

- Creating a culture of delirium prevention,
- Raising awareness of delirium,
- Involving residents, relatives and carers in the process of delirium prevention and recognition.

This reflection will help you identify what your team is doing well now and what could be strengthened in each of these areas.



A third or more of delirium can be prevented. Simple interventions can help prevent delirium in older people who are at risk. The interventions are tailored to the resident's particular needs based on an assessment of the unique preventative risk factors that may contribute to each person developing a delirium.

Identifying people at risk of delirium We routinely assess risk of delirium when we admit residents to our facility. Our staff know that delirium is more likely for people who have: Cognitive impairment and/or dementia. Severe illness, including mental illness and current hip fracture Do we know who is Dehydration at risk for delirium? Uncorrected vision impairment We also check for past episodes of delirium. We record in resident's notes that we have assessed their delirium risk. People are reviewed for any changes in their risk for delirium. Comments A strength In progress **Needs work** Interventions to prevent delirium Our care staff know the preventable risk factors for delirium. e.g., Pain, Infection, Nutrition, Constipation, Hydration, Exercise, Do we consider Sleep, Medication, Environment, and emotional needs preventable factors Our care staff understand that simple interventions can help prevent delirium. for people at risk and They know where to access guidance about these interventions. adjust the care plan For residents at risk of delirium, we assess preventable risk factors and put in to minimise these place tailored interventions to help prevent delirium. These are recorded in factors? care plans. We look for ways to improve our systems of care to minimise risk factors. A strength Comments In progress **Needs work**

Early detection of delirium is important: it allows supportive care, prompt treatment of any reversible causes, and appropriate clinical decision making. It is important to assess for recent rapid or fluctuating changes in cognition, perception, function, and behaviour.

Recognising delirium We routinely assess for current delirium when we admit residents. We recognise that many of our older residents are at risk of developing delirium after admission due to cognitive impairment, severe illness, unresolved sensory impairment, and/or dehydration. For people who are at risk of delirium, our care staff confidently monitor them for rapid changes or fluctuations in cognition, perception, physical function, Do we know who has and social behaviour. We have guidance available for staff about the changes a delirium? that may indicate a person has a delirium. If staff or family are concerned that a resident has developed a delirium, our care staff know how to request a clinical assessment. If delirium develops, we clearly document the diagnosis of delirium in residents' notes and communicate this diagnosis to those involved in the care of the resident. A strength Comments In progress **Needs work** Responding to delirium For residents with a delirium, we identify possible reversible triggers and plan interventions e.g., Pain, Infection, Nutrition, Constipation, Hydration, Exercise, Sleep, Medication, Environment, and Emotional Stress. Do we manage Our staff understand the possible experience of delirium and can confidently use techniques to help reduce distress or confrontation. delirium proactively? We make sure that causes of distress are addressed before we consider giving any calming medication. We record this in residents' notes. We arrange reviews of any medications started during a delirium to see if people need to stay on them. A strength Comments In progress **Needs work**

INVOLVING RESIDENTS, WHĀNAU, AND CARERS

The resident and their family, whānau, or care partners are an important resource in recognising signs of delirium, and helping tailor prevention and management intervention. Experiencing delirium can be upsetting, especially if the person experiences hallucinations or delusions, and we can help the resident and those that support them to understand the experience.

| Involving residents and their support people | | | | | |
|---|---|--|--|--|--|
| Do we involve residents and their support people in delirium awareness and recognition? | We provide information about how to reduce the risk of developing delirium. We invite family members and care partners of people at risk of delirium to let us know about any changes that may indicate a delirium. We involve the person and the family in tailoring and delivering delirium prevention interventions. Where there is delirium we involve the individual's support people to help ensure effective communication, reorientation, and reassurance. We provide them with information about how they can help. Care staff know where to find written information to give to residents and their | | | | |
| A strength | support people. Comments | | | | |
| In progress | | | | | |
| Needs work | | | | | |
| Do we give residents with delirium and their support people information about delirium? | We routinely provide residents who have experienced delirium and their support people with written and verbal information that: - Explains that delirium is common and usually temporary, - Describes people's experiences of delirium, - Encourages the resident and their support people to tell their care, team about any sudden changes or fluctuations in behaviour, and - Encourages the person who has had delirium to share their experience. | | | | |
| A strength | Comments | | | | |
| In progress | | | | | |
| Needs work | | | | | |

MOVING FOWARD

Who is going to drive this change?

Once your assessment has identified areas that could be strengthened, the next step is to identify specific actions for possible improvements, and who needs to be involved and how best to engage them. This will need effective communication and clear lines of leadership and responsibility.

How will you know the change is successful?

Ask yourself

- What are you trying to achieve?
- What would tell you that you had achieved it?
- What would you need to have in place to know you were making progress towards that aim?

These questions should help you identify what you need to measure and therefore what data you will need.

How will you share your progress?

Sharing good news stories is a great way to motivate, sustain positive changes, and even inspire new initiatives. Provide feedback to your teams and to management. Share your success through your facility and / or organisation's newsletters and development days. Consider a submission to excellence in care awards. What will you be able to share for World Delirium Day 2020?

The South Island Health of Older People Service Level Alliance (HOPSLA) welcomes feedback about the action plans you develop. We would love you to share your plans, challenges, and progress to encourage others.

DELIRIUM CAPABILITY ACTION PLAN

| Action(s) to improve the service to meet the identified gap | Date action decided Nominated lead | Deadline for action | How will you know the change is successful? | Progress (actions in progress, changes in practices etc) |
|---|-------------------------------------|---------------------|---|--|
| | | | | |
| | | | | |
| | | | | |
| | | | | |

GUIDELINES AND TIPS FOR IMPLEMENTATION

Want to know more about delirium recommendations? Read on....



What do the international guidelines recommend?

Give a tailored multicomponent intervention package:

- Within 24 hours of admission, assess people at risk for clinical factors contributing to delirium.
- Based on the results of this assessment, provide a multicomponent intervention tailored to the person's individual needs and care setting.

The tailored multicomponent intervention package should be delivered by the whole care team, who will be trained and competent in delirium prevention. This will involve:

Address pain:

- Assess for pain.
- Look for non-verbal signs of pain, particularly in those with communication difficulties (e.g., because of advanced dementia or assisted ventilation). A tool such as the Abbey Pain Scale can be useful (see specific issues /tools resources list).
- Start and reviewing appropriate pain management in any person in whom pain is identified or suspected

Address infection:

- Look for and treat infections of all kinds.
- Avoid unnecessary urinary catheterisations.
- · Implement infection control procedures.
- Manage aspiration risk e.g., watch for swallowing problems, tilt bed for meals, and provide regular oral care.

Address poor **nutrition**:

- Ensure adequate nutritional intake.
- If people have dentures, ensure they fit properly.

Address constipation:

- Encourage fluids, fibre, mobility, and regular toileting.
- Provide laxatives of required.

Address hydration:

- Ensure adequate fluid intake by encouraging the person to drink and monitoring intake.
- If necessary, consider offering subcutaneous or intravenous fluids.
- Take advice if necessary when managing fluid balance in people with comorbidities that mean that fluid overload needs managing as well as dehydration (for example, heart failure or chronic kidney disease).

Address **exercise**, immobility or limited mobility:

- Encourage people to walk at least once a day –aim for three if possible. Provide appropriate walking aids if needed these should be accessible at all times.
- Encourage all people, including those unable to walk, to carry out active range-ofmotion exercises several times a day.

Promote good **sleep** patterns and sleep hygiene:

- Avoid nursing, medication rounds, or other carer interventions during sleeping hours, if possible.
- Reduce noise to a minimum during sleep periods.

Minimise **medication** related delirium:

- Carry out a medication review for people taking multiple drugs, taking into account both the type and number of medications.
- Avoid suddenly stopping longer term medications.

Address the **environment**:

Help orientate:

- Provide appropriate lighting and clear signage, and a clock and a calendar that is easily visible.
- Encourage all staff to talk to the person to re-orientate them during every interaction, by explaining where the resident is are, who the staff member is, and what the staff member's role is.
- Avoid changing residents' bedrooms unless it is absolutely necessary.
- Consistently assign staff to help ensure that the resident is cared for by someone
 who is familiar to them.

Use sensory aids:

- Resolve any reversible cause of the impairment, such as impacted ear wax.
- Ensure hearing and visual aids are available and used by people who need them, and that they are in good working order, every shift, every day.

Engage

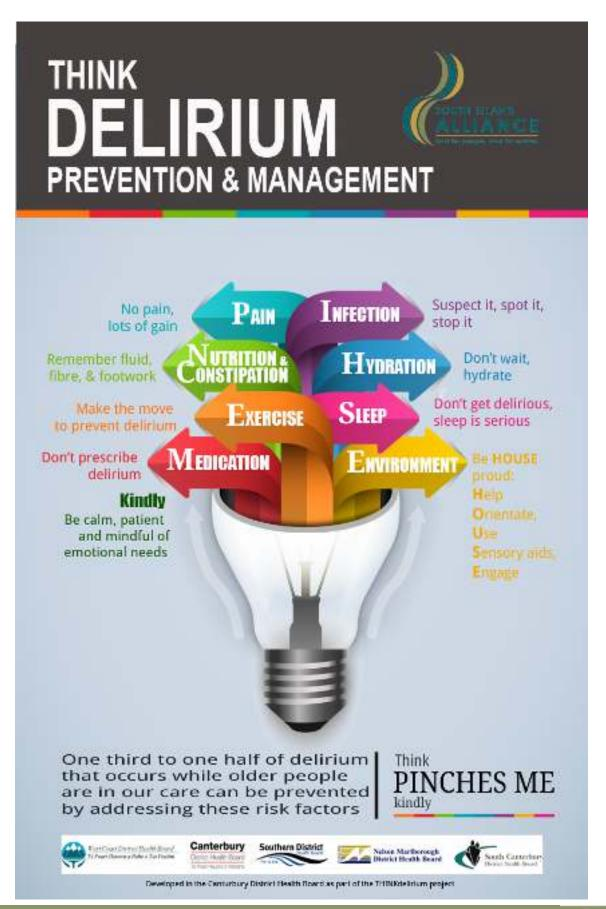
- Encourage and enable a range of meaningful activities / cognitively stimulating activities (for example, reminiscence).
- Facilitate regular visits from family and friends.

Also assess for hypoxia and good glycaemic control, as clinically appropriate.

Provide person-centred care that is calm, patient and mindful of emotional needs.

Delirium prevention: Implementation tips

- The aim is to create a culture of care where delirium prevention is the expected standard of care.
- Increase the number of staff trained and competent in delirium prevention. Encourage all staff to attend training to raise their awareness to 'Think delirium' and to educate them on actions to prevent delirium. Help them to see how this might look in day to day practice.
- Encourage access and awareness of delirium prevention resources.
- Review the care plan documentation to ensure that it includes the assessment and
 documentation of risk factors such as pain, infection, nutrition, constipation, hydration,
 exercise, sleep, medication, environment, and emotional needs and the interventions that
 will be put in place. Encourage staff to be alert for any changes in the risk factors for
 delirium.
- Think about specific ways to minimise the preventable risk factors in your environment.
- Promote a rehabilitative approach to care that involves encouraging residents to be up and moving regularly.
- Consider identifying delirium champions staff who are trained, competent, and passionate about delirium prevention and can be accessible to others in the facility.
- Think broadly to ensure everyone is on board. For example, consider the documentation / orientation resources given to 'bureau' staff and the staff delivering food and drinks.
- · Assess residents for risk factors of delirium at admission.
- Establish regular peer review meetings to examine risk assessment and resident care. Discuss residents with risk factors for delirium to identify how care can be improved.
- Monitor the care provided to residents at risk of delirium.





RAISING AWARENESS OF DELIRIUM WHEN IT OCCURS

What do the international guidelines recommend?

- Formally assess people thought to possibly have or to be at risk of delirium for recent (within hours or days) changes or fluctuations in behaviour.
- These changes may be reported by the person at risk, or a carer or relative.
- The behaviour changes may relate to cognitive function, perception, physical function or social behaviour.
- If these indicators of delirium are present, a trained healthcare professional should carry out a clinical assessment to confirm diagnosis.
- Observe, at least daily, all people in your care for recent changes or fluctuations in behaviour.
- If there is difficulty distinguishing between the diagnoses of delirium, dementia or delirium superimposed on dementia, treat for delirium first.
- Document the diagnosis.

Implementation tips

- Provide clear guidance and support for expectations and processes around detecting and diagnosing delirium
- Set aside time for delirium awareness training and make sure staff know where they can access guidance on what to look for to recognise delirium.
- All care staff should be aware of what indicators to look for and who to approach if they suspect delirium (for example see Don't Discount Delirium, figure 3 and in resources).
- Have systems that encourage staff to observe for changes or fluctuations in usual behaviour (within hours or days) each day for people at risk. Ensure that staff are aware that changes may also be reported by the person at risk, or a carer or relative who may knowledge of the person to recognise these changes.

- Have clear responsibility for assessing indicators of delirium for every new resident who is admitted. The 4AT is designed to be used by any health professional at admission, and at other times when delirium is suspected (see specific tools/ issues resource list).
- It is useful to 'Name it': use the word delirium and get everyone thinking about delirium.
- Ensure that the diagnosis of delirium is documented clearly in people's notes and is communicated to the care team.
- Back up awareness-raising initiatives with a robust pathway of care for those diagnosed with delirium, including continued attention to the preventable risk factors.
- For medical management: if a pharmacological response is deemed appropriate for an individual with delirium as part of the broader care plan after attempting to relieve causes of distress, ensure that a review of this medication is scheduled.
- Monitor the outcomes for residents who have been recorded as having delirium. Use the results of these audits to support initiatives to enhance quality of care. Look at trends over time. Monitoring, measures and reporting can help to raise awareness.

EXAMPLE RESOURCES - PART OF DON'T DISCOUNT DELIRIUM PACKAGE, ROYAL COLLEGE OF NURSING, UK (SEE RESOURCE LIST FOR LINK)



Delirium Escalation Plan This is not a strategy but a local escalation plan which provides you and your from with instructions regarding what to the of delirium is anopacied. Remember to check if your organisation his on existing delirium strategy in place. Circumstance: Circumstance: What is du/who in resolard:

September 2017 Publication code: 000-340

What do the international guidelines recommend?

- Offer information to people who are at risk of delirium or who have delirium, and their family and/or care partners that:
 - Informs them about delirium.
 - Encourages people at risk and their families and/or care partners to tell their healthcare team about any sudden changes or fluctuations in behaviour, and
 - o Provides guidance on how they can help.
- Utilise support people as a resource for information, and for helping to reduce preventable risk factors.
- Where there is delirium, consider involving family, friends and carers to help ensure effective communication, reorientation and provide reassurance.

Implementation tips

- Involve residents, their family /whānau /care-partner in gathering information for the assessment of delirium risk or diagnosis. Involve them in the delivery of the prevention interventions and in planning treatment for residents with delirium.
- Have written information for those supporting people at risk of delirium about how they
 can be involved in helping to prevent and recognize delirium. Checkout the resources for
 older people and for support whānau / care partners in the resources list.
- Support the written information with verbal education / discussion.
- Make time to discuss needs and preferences in relation to their own care with residents, their family /whānau and other care partners. Use the expertise and knowledge of carer



partners of people living with dementia: Talk with carers, Obtain information, Personalise care and develop strategies (e.g. using the TOP 5 tool. See specific tools/ issues resource list for links to this resource. The top 5 tool is also integrated in the South Island Alliance brochure for whānau / care-partners, see the resource list).

- Document helpful information gained through discussions in the individual's notes and share them with the team.
- Take a look at your facility's visiting policies and culture and identify any changes that
 would enhance the involvement of relatives and care partners in the care of your facility's
 residents.
- Commission resident and family /whānau /care-partner satisfaction surveys to assess the care environment and quality of care.
- Offer information to people who have had delirium and the family / whānau / supportpartner of people who are experiencing delirium to explain delirium and how to help support someone with delirium. Checkout the resources in the resources list.

RESOURCES

In this section you will find links to helpful free resources. (Click on links to go to resources online)

[R] Registration required

[P] Permission to use may be required

EDUCATION



The South Island online Healthlearn platform has a new delirium course based on the THINKdelirium resource - Fundamental Series: Delirium RGMD009. The course covers What is Delirium? How do we prevent? How do we assess for delirium? How do we manage it? Any South Island ARC facility can access Healthlearn for free. [R]

https://www.healthlearn.ac.nz/

Click on the "Signing a MOU" button to register.

INVOLVING RESIDENTS, FAMILY/ WHĀNAU / FRIENDS

For World Delirium Awareness Day 2019 HOPSLA has commissioned two new brochures to help you involve and educate residents and those who support them:



A new brochure to help you involve and educate the family of residents called "Understanding and preventing delirium in older people: Tips for family, whānau, and friends". It is available on the South Island Alliance website.

https://www.sialliance.health.nz/our-priorities/health-of-older-people/useful-resources/



A new brochure for giving to residents: Tips for older people to help prevent delirium. It is available on the South Island Alliance website.

https://www.sialliance.health.nz/our-priorities/health-of-older-people/useful-resources/

PREVENTION / ADDRESSING RISK FACTORS



The Stop delirium project, from the European Delirium Association, has supporting materials available including seven 'pathway' handouts for different risk factors and a video. These were developed in residential care settings.

http://www.europeandeliriumassociation.com/stop-delirium-project_teaching-material.html




A local booklet of tips for hospital staff is available on the South Island Alliance website, and a booklet for aged residential care staff is coming soon,

https://www.sialliance.health.nz/our-priorities/health-of-older-people/useful-resources/



Are they different today? This poster summarising recommendations for addressing risk factors was developed in residential care by a collaboration from Tees in the UK.

https://pbs.twimq.com/media/DVJN9HoX4AYT2f7.jpg



The THINK delirium poster is available to download on the South Island Alliance website, this incorporates the logos of each South Island DHBs. (The poster was developed in the CDHB as part of the THINKdelirium project)

https://www.sialliance.health.nz/our-priorities/health-of-older-people/useful-resources/

AWARENESS



NICE, UK, has a range of resources to support their guidelines, including a brief guide for managers [P for reproducing]

https://www.nice.org.uk/guidance/cg103/resources



"Don't discount delirium", Royal Nursing College of Nursing, has supporting resources including leaflets, poster, and delirium champion information [R]

https://www.rcn.org.uk/clinical-topics/older-people/delirium/delirium-champion



The Delirium Awareness Video (#icanpreventdelirium) is a 5 minute video based on the experience of an individual with delirium with information about recognition and management. "Don't discount delirium" (above) has some suggested discussion questions for this [R].

https://www.youtube.com/watch?v=BPfZgBmcQB8



Midland DHBs, led by Waikato DHB, have made their user friendly guide "The prevention, assessment, and management of delirium" available

https://www.healthnavigator.org.nz/health-a-z/d/delirium/#Clinicians



The World Delirium Day webpage has a downloadable poster

http://www.idelirium.org/



The East Midland Academic Health Science network have produced a brief guide to quality improvement in preventing and managing delirium for aged residential care

www.hardwickccg.nhs.uk/modules/downloads/download.php?file name=750



Delirium 101 infographic from the Delirium Care Network. A fabulous website of resources.

https://www.deliriumcarenetwork.com/infographics.html/

SPECIFIC ISSUES / TOOLS





https://www.the4at.com/



The Think Delirium toolkit from Health Improvement Scotland provides guidance on the 4AT.

http://www.knowledge.scot.nhs.uk/improvingcareforolderpeople/resources .aspx

PAIN



The Abbey pain scale can be a useful measure of pain when someone is not able to talk.

http://www.grpcc.com.au/wp-content/uploads/2016/05/Abbey-Pain-Scale.png



The See change think pain campaign has a 4 minute video on better pain recognition.

https://youtu.be/EYCpPkblvzk



The Social Care Institute of Excellence, UK, has an overview and [R] a case study activity.

https://www.scie.org.uk/dementia/advanced-dementia-and-end-of-life-care/end-of-life-care/pain.asp

KNOWING THE PERSON LIVING WITH DEMENTIA



TOP 5: This is a well evaluated Australian initiative to gather simple information from carers of people living with dementia to help reduce distress. It is available as toolkits for aged residential care facilities.

http://www.cec.health.nsw.gov.au/quality-improvement/people-and-culture/person-centred-care/top5



The sunflower chart records background information about the individual on a single sheet. See:

https://edu.cdhb.health.nz/Hospitals-Services/Health-Professionals/think-delirium/Pages/default.aspx



Alzheimer's UK offers a "This is me" booklet.

https://www.alzheimers.org.uk/download/downloads/id/3423/this is me.p df



Contact your DHB's Walking in Another's Shoes facilitator. Walking in Another's Shoes is a HOPSLA-supported experiential education programme for caregivers in aged residential care to encourage a move towards more person-centred care for people with advanced dementia.

EVIDENCE BASE

There is a huge research literature on delirium. A couple of useful overviews that are openly accessible are provided below.



NICE supporting evidence (to 2011) and evidence update (2014)

https://www.nice.org.uk/guidance/cg103/evidence



Hshieh, T. T., Yue, J., Oh, E., Puelle, M., Dowal, S., Travison, T., & Inouye, S. K. (2015). Effectiveness of multicomponent nonpharmacological delirium interventions: a meta-analysis. JAMA Internal Medicine, 175(4), 512-520.

https://www.ncbi.nlm.nih.gov/pmc/articles/PMC4388802/



Gee, S., Large, J. & Croucher, M. (2019). Delirium aware aged residential care. A toolkit to facilitate quality improvement for aged residential care facilities. Christchurch, NZ: South Island Alliance.

This booklet was developed for the South Island Alliance. It is intended to provide general information and is not a substitute for individual clinical advice.

This brochure is available to download:

https://www.sialliance.health.nz/our-priorities/health-of-older-people/useful-resources/

We gratefully acknowledge adapted content from the following sources:

National Institute for Clinical Excellence, UK (NICE)

East Midlands Health and Science Network.

To contact the South Island Alliance:

Ph: 03 378 6638 (office administrator) Email: admin.info@siapo.health.nz Christchurch, New Zealand









